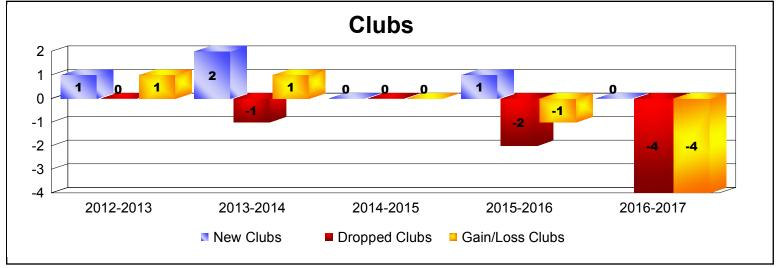
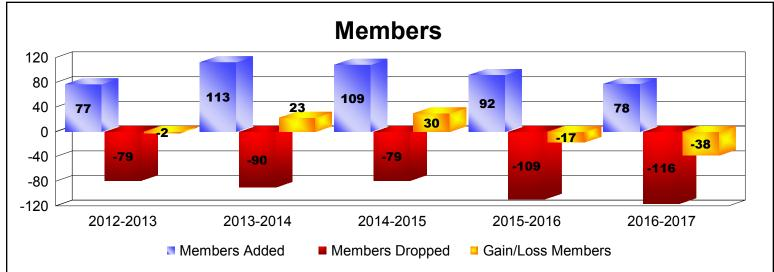
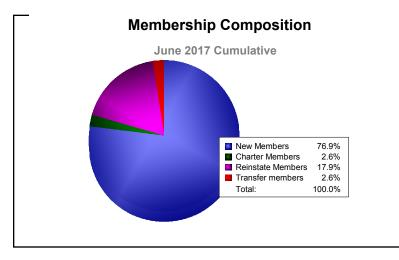
District 119

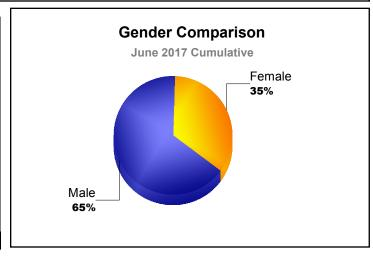
As of June 2017 Cumulative

Year	New Clubs	Dropped Clubs	Gain/ Loss Clubs	New Members	Charter Members	Reinstate Members	Transfer Members	Total Member Added	Total Members Dropped	Gain/ Loss Members
2012-2013	1	0	1	51	24	0	2	77	-79	-2
2013-2014	2	-1	1	58	52	2	1	113	-90	23
2014-2015	0	0	0	101	2	0	6	109	-79	30
2015-2016	1	-2	-1	59	25	6	2	92	-109	-17
2016-2017	0	-4	-4	60	2	14	2	78	-116	-38
Average	1	-1	-1	66	21	4	3	94	-95	-1









MBR0065 Page 1 of 1 7/21/2017 12:53:30PM